

Available online on 15.06.2020 at <http://ajprd.com>

Asian Journal of Pharmaceutical Research and Development

Open Access to Pharmaceutical and Medical Research

© 2013-20, publisher and licensee AJPRD, This is an Open Access article which permits unrestricted non-commercial use, provided the original work is properly cited



Open Access

Review Article

A Review on Biological Activity of Heterocyclic Nucleus Carbazole

Monika Meghani*, Pawan Kumar Mahawar, Kapil Sharma, Gurvinder Singh²

Department of Medicinal Chemistry, Kota College of Pharmacy, Kota-Rajasthan, India

ABSTRACT

In this article we aimed to review existing literature and relevant websites regarding to heterocyclic nucleus such as carbazole and discussed about its biological activity. Carbazole contain most of the biological activities such as anti-inflammatory, antihypertensive, antianginal, antiarrhythmic etc. In this article we also discussed about the various carbazole containing drugs and there uses, IUPAC name and synthesis of carbazole nucleus.

Key words: Carbazole, antiarrhythmic, antianginal

ARTICLE INFO: Received 20 Feb.2020; Review Completed 10 April 2020; Accepted 04 May 2020; Available online 15 June. 2020



Cite this article as:

Meghani M, Mahawar P K, Sharma K, Singh G, A Review on Biological Activity of Heterocyclic Nucleus Carbazole, Asian Journal of Pharmaceutical Research and Development. 2020; 8(3):153-162.DOI: <http://dx.doi.org/10.22270/ajprd.v8i3.708>

*Address for Correspondence:

Monika Meghani, Department of Medicinal Chemistry, Kota College of Pharmacy, Kota-Rajasthan, India

INTRODUCTION

The history of heterocyclic chemistry began in the 1800s, in step with the development of organic chemistry. Some noteworthy developments were: *Brugnatelli* isolated alloxan from uric acid (1818), *Dobereiner* produced furfural (a furan) by treating starch with sulphuric acid (1832), *Runge* obtained pyrrole ("fiery oil") by dry distillation of bones (1834), *Friedlander* synthesized indigo dye, allowing synthetic chemistry to displace a large agricultural industry (1906), *Treibs* isolated chlorophyll derivatives from crude oil, explaining the biological origin of petroleum (1936), *Chargaff's* rules were described, highlighting the role of heterocyclic compounds (purines and pyrimidines) in the genetic code (1951)¹.

Heterocyclic chemistry has its origin in organic synthesis, natural products chemistry and medicinal chemistry. Indeed most any heterocyclic chemist will also consider themselves organic chemists and many will consider themselves to be natural products chemists and medicinal chemists as well. This relationship between disciplines arises because heterocyclic molecules are fundamental building blocks of biological systems. In addition to its importance to biology, heterocyclic chemistry has seen

intense study in diverse areas such as dyes, photosensitizers, coordination compounds, polymeric materials and many other fields².

Heterocyclic compounds

A heterocyclic compound is defined as any organic compound where their molecules are characterized by rings containing at least one atom other than carbon. These compounds are structurally similar to cyclic organic hydrocarbons, but their properties can vary widely from those of their hydrocarbon counterparts and are largely governed by the identity, location and number of heteroatoms present in the molecule. It is this rich diversity of physical and biological properties that has led to intense study of heterocyclic compounds. It follows then that heterocyclic chemistry is the study of all aspects of heterocyclic compounds³.

Heterocyclic systems are ring compounds containing atoms of at least two different elements as ring members. Organic heterocyclic systems contain one or more "foreign" elements such as oxygen, sulphur or nitrogen in addition to

carbon; atoms of such elements conceptually replacing carbon in a ring system have long been called hetero atoms.

In recent years, however, the meaning of the term heteroatom has been broadened to include atoms other than carbon occurring in chains as well as in rings. The general method of naming organic ring and chain systems based on the hetero atom concept is known as replacement nomenclature⁴

Compounds classified as heterocyclic probably constitute the largest and most varied family of organic compounds. After all, every carbocyclic compound, regardless of structure and functionality, may in principle be converted into a collection of heterocyclic analogues by replacing one or more of the ring carbon atoms with a different element. Even if we restrict our consideration to oxygen, nitrogen and sulphur (the most common heterocyclic elements), the permutations and combinations of such a replacement are numerous

CARBAZOLE

Abbreviation:	CARBAZOL
IUPAC name:	9 <i>H</i> -Carbazole
Synonyms:	<ul style="list-style-type: none"> • 9-Azafluorene • Dibenzo[b,d]pyrrole • Diphenylenimide • Diphenylenimine

Carbazole is an aromatic heterocyclic organic compound. It has a tricyclic structure, consisting of two six-membered benzene ring fused on either side of a five-membered nitrogen-containing ring (Pyrrole).

The structure of compound is based on the indole structure but in which a second benzene ring is fused onto the five-membered ring at the 2-3 position of indole (equivalent to the 4a-9a double bond in carbazole)⁶.

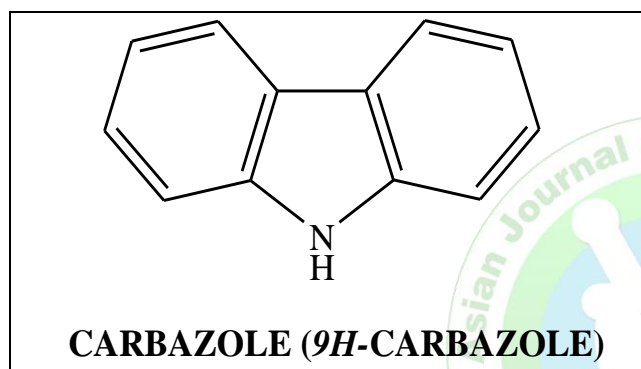


Figure: 1 Carbazole (9*H*-Carbazole)

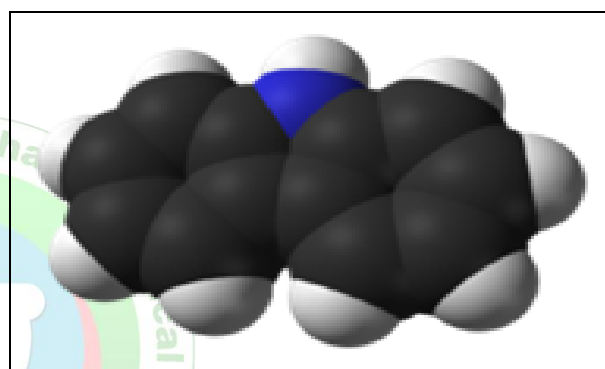


Figure: 2 Space filling model of carbazole

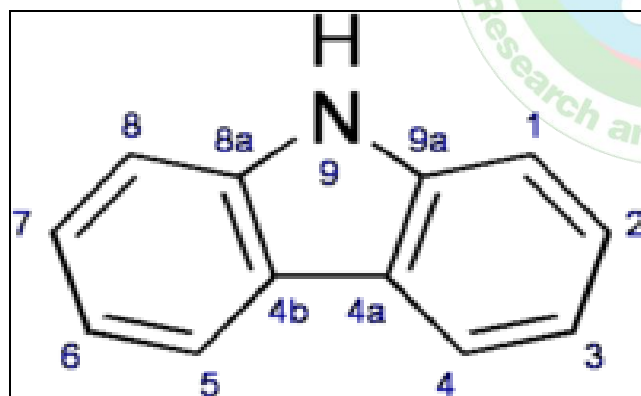


Figure: 3 Structure with numbering

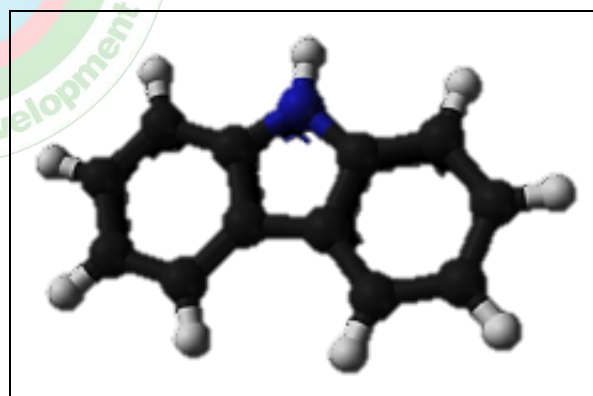


Figure: 4 Ball and stick model

Carbazole and its derivatives are an important type of nitrogen containing aromatic heterocyclic compounds, possess desirable electronic and charge-transport properties, as well as large π -conjugated system, and the various functional groups are easily introduced into the structurally rigid carbazolyl ring. These characteristics result in the extensive potential applications of carbazole based derivatives in the field of chemistry (photoelectrical materials, dyes, supramolecular recognition etc.) and medicinal chemistry (antitumor, antimicrobial, anticonvulsant, antihistaminic, anti-oxidative, anti-

inflammatory, anti-diabetic, psychotropic agents, etc.). Carbazole alkaloids constitute an important class of naturally occurring heterocycles. A rough division of the carbazole alkaloids into three groups can be made. By far the largest group comprises alkaloids isolated from the Rutaceae family (=the Citrus family). The second group contains alkaloids of the hyellazole / carbazomycin, and the third group comprises of alkaloids that does not fall into the above two categories.

Carbazole alkaloids are of significant synthetic interest due to their range of biological activities. Carbazole rings are

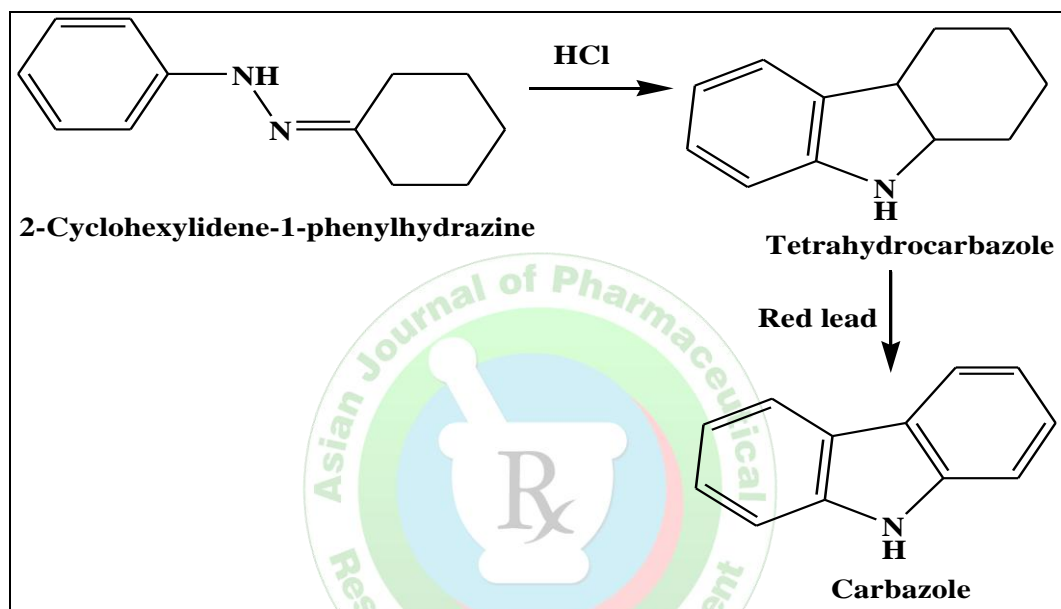
present in a variety of naturally occurring medicinally active substances⁷

For example, the carbazomycins are an unprecedented class of antibiotics with a carbazole framework. Carbazomycins A and B inhibit the growth of Phytopathogenic fungi and have antibacterial and anti-yeast activities. Many derivatives of the naturally occurring alkaloids elipticine and 9-methoxyelipticine which contain carbazole ring in their structure have been developed and tested for their anticancer activity. Carbazole is one of the most predominant tricyclic aromatic *N*-heterocyclic compounds in coal tar creosote and crude oil. It is used as a chemical

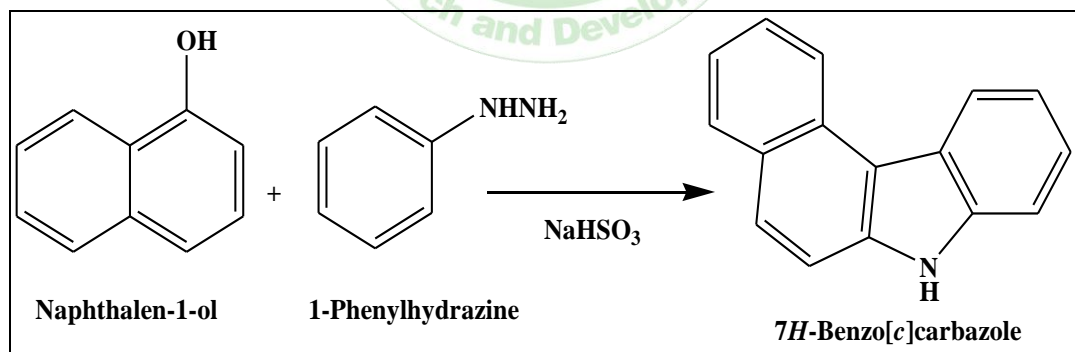
raw material for the production of dyes, medicines, and plastics. By the virtue of their widespread occurrence in both important natural products (e.g. Alkaloids) and unnatural synthetic materials, as well as the broad spectrum of biological activity associated with these compounds, carbazole derivatives have received considerable attention in the literature, particularly in terms of their synthetic methodology. It is well-known that azole moieties such as oxadiazole, thiadiazole, imidazole, triazole nucleus as important pharmacophore appear extensively in various types of pharmaceutical agents, widely implicate in biochemical processes and display diversity of pharmacological activities⁸

SYNTHESIS OF CARBAZOLE NUCLEUS AND DERIVATIVES

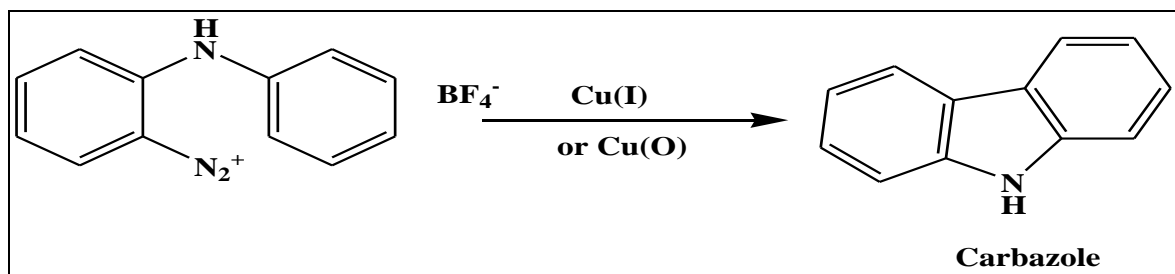
A. Borsche-Drechsel Cyclization



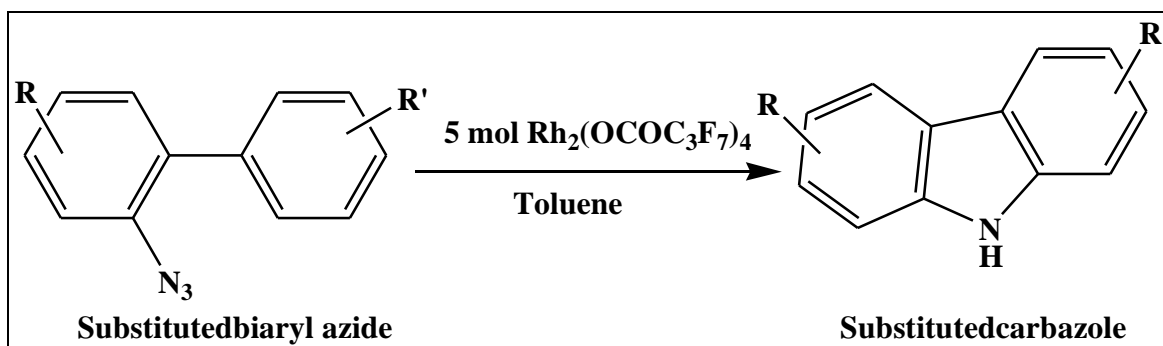
B. Bucherer Carbazole Synthesis



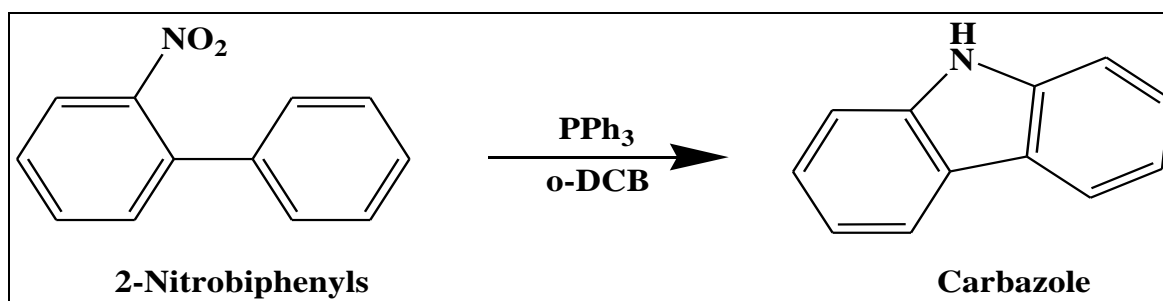
C. Pschorr Reaction



- D. Various carbazoles can be synthesized from substituted biaryl azides at 60°C using $\text{Rh}_2(\text{OCOC}_3\text{F}_7)_4$ or $\text{Rh}_2(\text{OCOC}_7\text{H}_{15})_4$ as catalysts⁹



- E. Synthesis of Carbazole from cyclization of 2-nitrobiphenyls.



1.2 Marketed Drugs Containing Carbazole Moiety

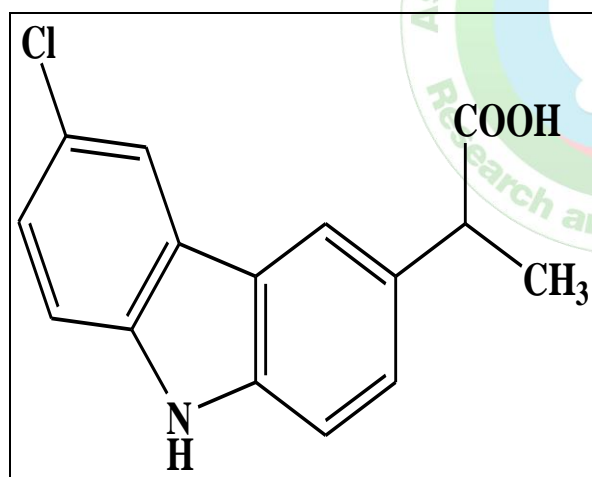


Figure: 5 Carprofen

IUPAC name: 6-Chloro- α -methyl-9H-carbazole-2-acetic acid.

Category: Anti-inflammatory

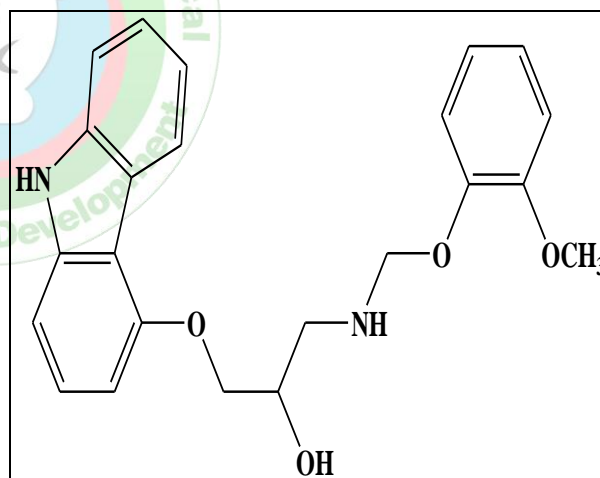


Figure: 6 Carvedilol

IUPAC name: 1-(9H-Carbazole-4-yloxy)-3-[[2-(2-methoxy-phenoxy)ethyl]-2-propanol.

Category: Antihypertensive

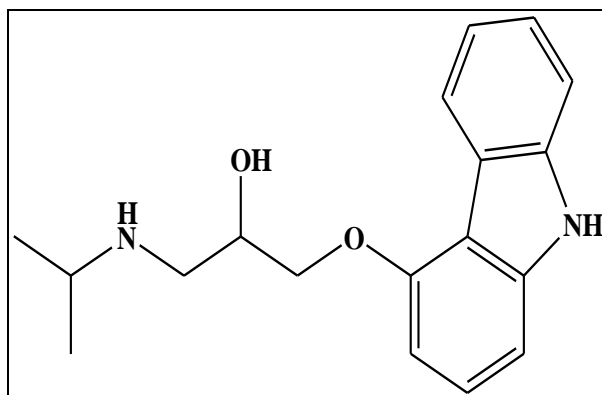


Figure: 7 Carbazolol

IUPAC name: 1-(9*H*-Carbazol-4-yloxy)-3-[(1-methyl-ethyl)amino]-2-propanol.

Category: Antihypertensive, Antianginal, Antiarrhythmic

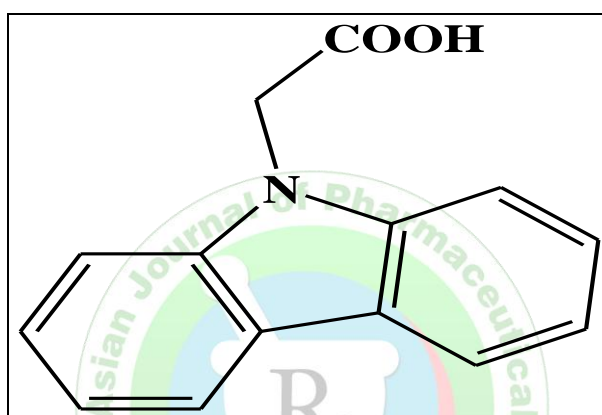


Figure: 8 Carbazoleacetic acid

IUPAC name: Carbazyl-*N*-acetic acid

Category: In the detection of nitrates

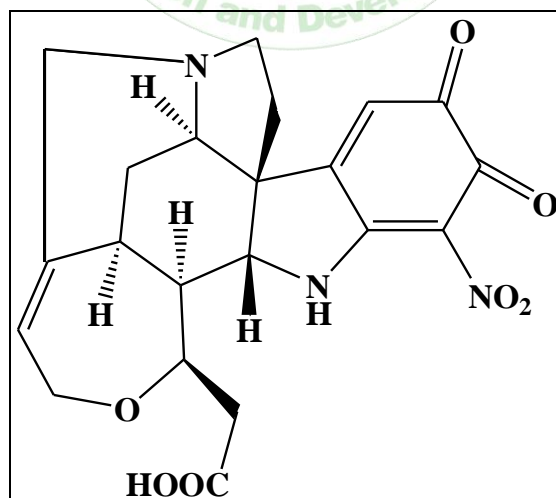


Figure: 9 Cacotheline

IUPAC Name: 2,3-Dihydro-4-nitro-2,3-dioxo-9,10-secostrychnidin-10-oic-acid

Category: Muscle relaxant¹⁰

REVIEW OF LITERATURE

Anti-microbial activity

Salih N. et al. (2016) synthesized a series of 9H-carbazole derivatives. The synthesized compounds were tested for in vitro antibacterial activity against gram positive bacteria [*Staphylococcus aureus* (ATCC 6538), *Bacillus subtilis* (NRRL B-14819) and *Micrococcus luteus* (ATCC 21881)] and gram negative bacteria [*Escherichia coli* (ATCC 25922), *Pseudomonas aeruginosa* (ATCC 27853) and

Klebsiella pneumonia (clinical isolate)] by disk diffusion method by using Ampicillin trihydrate as standard drug. Compounds were also evaluated for in-vitro anti-fungal activity against fungi (*Candida albicans*, *Candida tropicalis* and *Candida krusei*) and moulds (*Aspergillus niger*, *Aspergillus fumigatus* and *Trichophyton rubrum*) by the serial plate dilution method using Clotrimazole and Miconazole as standard drugs. The result showed that Compound **12a** and **12b** has maximum antimicrobial activity¹¹.

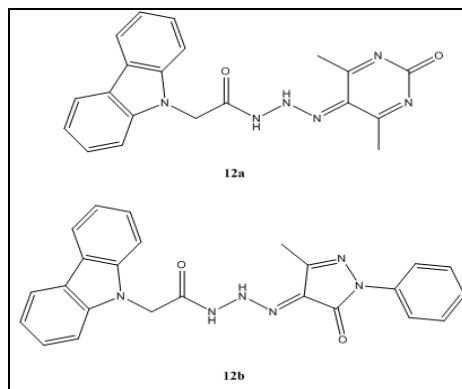


Figure: 10 Anti-microbial activity

Ahmad H. Abdullah et al. (2016) synthesized a selected set of N1-(4-chloro-9-ethylcarbazol-yl) amidrazones by reacting the respective hydrazonoyl chloride derived from 3-amino-9-ethylcarbazole, with an appropriate seccyclicamine in ethanol in the presence of triethylamine. The compounds were evaluated for in-vitro antibacterial activity against Gram-positive [*S. aureus* (ATCC 25923), *S. aureus* (MRSA), *B. cereus* (ATCC 14579), *C. xerosis*

(ATCC 00000)] , Gram-negative bacteria [*Salmonella typhimurium* (ATCC 14028), *Klebsiella pneumoniae* (ATCC 700603), and *K. pneumonia* and *Shigella sonnei* (ATCC 9290)], and fungus [*Candida albicans*] by standard broth dilution assay by using gentamycin as standard drug. The result showed that the compounds **13a** and **13b** exhibit the highest activity against MRSA and *B. cereus*, respectively¹².

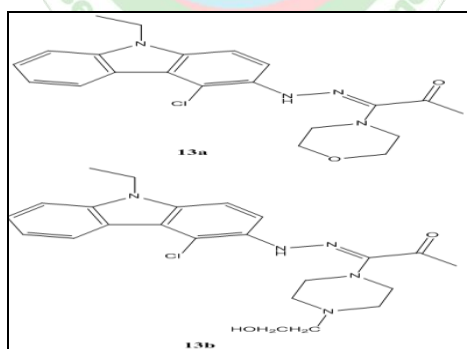


Figure: 11 Anti-cancer activities (compounds 13a and 13b)

L. V. Éktova et al. (2016) synthesized a indole [2,3-a]pyrrolo[3,4-c]carbazole-5,6-dione. the synthesized compound were evaluated for in-vitro anticancer activity against the different cell lines i.e. Leukemia (K-562, MOLT-4), Non-small cell lung cancer (NCI-H322M, NCI-H522), CNS tumors (SF-539, SNB-75), Melanoma (M14, SK-MEL-2), Ovarian tumors (OVCAR-4, SK-OV-3), Renal tumors (A498, SN12C), Breast tumors (MCF-7, HS 578T), Colon tumors (HCT-116, COLO205) by using the standard MTT test using the MTT reagent 2,4,5-dimethylthiazol-2-yl-2,5-diphenyltetrazolium bromide.

The result shows the all compounds exhibit the high level of anticancer activity ($IC_{50} = 10^{-6} - 10^{-8}$ M)¹³ Pramod V.

Chavanet al. (2019) synthesized a series of spirochromenocarbazole tethered 1,2,3-triazoles derivatives by one-pot, five component condensation reaction. The synthesized compounds tested for in-vitro anticancer activity against a panel of six human cancer cells namely MCF-7 and MDA-MB-231 (Breast Carcinoma), HeLa (Cervical Carcinoma), PANC-1 (Pancreas Carcinoma), A-549 (Lung Carcinoma) and THP-1 (acute monocytic leukemia) by MIT assay by using standard drug Paclitaxel and Doxorubicin. The result shows that compounds, **6f**, **6k**, **6g**, **6s** and **6u** showed excellent activity towards MCF-7, MDAMB - 231 and HeLa cancer cell lines. The compound **6j** shows the good activity for all three cancer cell lines¹⁴.

Peng-Hui Li *et al.* (2018) synthesized a series of carbazole derivatives containing chalcone analogs (CDCAs), the compounds were evaluated for in-vitro antiproliferative activity against four human cancer cell lines, including HeLa (human cervical cancer cell line), HL-60 (human acute leukemia cell line), A549 (adenocarcinomic human

alveolar basal epithelial cancer cell line), and PC-3 (human prostate cancer cell line), by using the MTT (3-(4,5-dimethylthiazol-2-yl)-2,5-diphenyl-2H-tetrazolium bromide) assay by using standard drug Etoposide. The result shows that Compound **14a** showed the most potent Topo II inhibitory activity¹⁵.

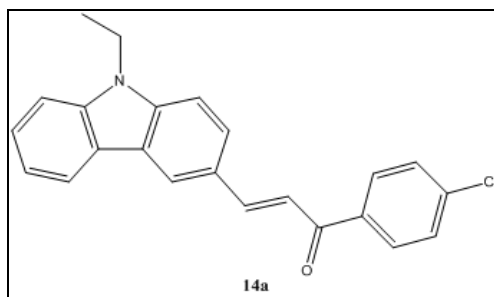


Figure: 12 Compound **14a**

Gang Li *et al.* (2019) synthesized a methylene-bridged bis-carbazole. The compound was evaluated for in-vitro anticancer activity against four human tumor cell lines (human breast cancer cell), HepG2 (human liver carcinoma cell), HT29 (human colon cancer cell) and A375 (human malignant melanoma cell) by MTT assay by using standard

drugs 5-Fluorouracil Doxorubicin Paclitaxel. The result shows that compound **15a** exhibited the best antiproliferative activities against HT-29, HepG2, A375 as well as MCF-7 cell due possibly to its selective G4-DNA binding nature¹⁶.

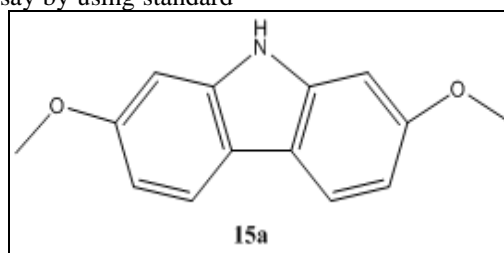


Figure: 13 compound **15a**

Karunanidhi Murali *et al.* (2017) synthesized a 2-amino-4-(3'-bromo-4'-methoxyphenyl)-8-chloro-11H-pyrimido [4,5-*a*]carbazole. The compounds were evaluated for in-vitro antitumor activities against two different cancer cell lines

were utilized: MCF-7 (breast cancer) and A-549 (lung cancer) by MTT assay by using standard drug Cisplatin (IC_{50} -18±1.5). The result shows that Compound **16a** exhibited significant activity against MCF-7¹⁷.

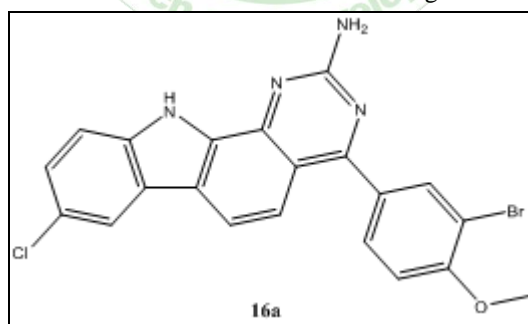


Figure: 14 Compound **16a**

Karunanidhi Murali *et al.* (2018) synthesized a dispirooxindole-pyrrolocarbazole hybrids via 1,3-dipolar cycloaddition reactions. The compound was tested for in-vitro cytotoxicity activity against two human cancer cell lines, MCF-7 breast cancer and A-549 lung cancer by MTT assay by using standard drug Cisplatin. The result shows that compounds **7e**, **7f** and **7g** having thiophene moiety showed potent anti-proliferative activity¹⁸.

Takashi Nishiyama *et al.* (2016) synthesized a carbazole-1,4-quinones derivatives. The compound was evaluated for in-vitro anti-proliferative activity against HCT-116 and HL-

60 cell lines by MTT assay by using camptothecin as standard drug. The result shows monosubstituted derivatives possess good anti-proliferative activity¹⁹. Perumal Sathiyachandran *et al.* (2018) synthesized a pyrrolo[2,3-*a*]carbazoles: 7-Chloro-2-oxo-3a-(2'-oxo-2',3'-dihydro-1'*H*-indol-3'-yl)-2,3,3a,4,5,10-hexahydro-pyrrolo[3,2-*a*]carbazole-1-carbonitrile derivative. The compound was evaluated for in-vitro anticancer activity against colon cancer cell lines (HCT-15 cells) by MTT assay for 24 hrs. by using Cisplatin as standard drug. The result shows that Compound **17a** showed better anticancer activity²⁰.

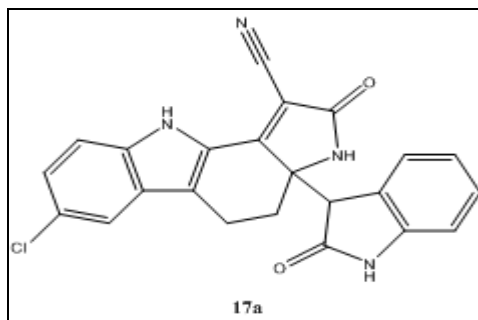


Figure: 15 Compound 17a

Lianqi Sun et al. (2016) synthesized a Carbazole Sulfonamide Derivatives. The compound were evaluated for in-vitro antitumour activity against different cell lines HepG2 cells (hepatoma cancer), MCF-7 (breast cancer), MIA PaCa-2 (pancreatic cancer), and Bel-7402 (hepatoma/liver cancer) by MTT assay using podophyllotoxin as standard drug. The result shows that new compounds 13f and 13i as potential potent antitumor activity²¹.

Antidiabetic activity

Shazia Iqbal et al. (2017) synthesized a series of Newcarbazole linked 1,2,3-triazoles derivatives. The

compounds were evaluated for in-vivo anti-diabetic activity by using α -glycosidase inhibition assay & acarbose used as standard drug. The compound were also tested for in-vitro cytotoxic activity against 3T3 (Mouse fibroblast) cell lines by MTT assay using cycloheximide as standard drug. The results shows that Compounds 7, 9, 10, 19, 20, and 23–26, showed a better activity than the standard α -glycosidase inhibitory drug, acarbose.. Compounds **18a** ($IC_{50} = 1.0 \pm 0.057$ IM) and **18b** ($IC_{50} = 0.8 \pm 0.01$ IM) were found to be most active among the series All the compounds 2–27 were found inactive, when tested for cytotoxicity against 3T3 cell lines, except a subset of four compounds (6, and 14–16)²².

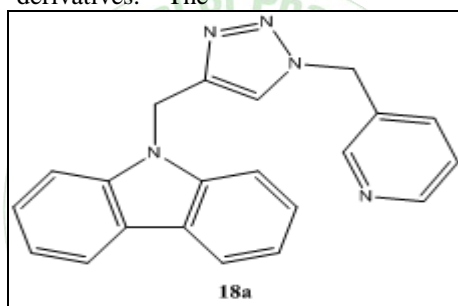


Figure: 16 Compound 18a

Ji-Quan Zhang et al. (2018) synthesized a series of tetrahydrocarbazole derivatives. The compound were tested for in-vivo Hypoglycemic & hypolipemic activities against human hepatoma cell lines (HepG2) by Glucose consumption assay using DMSO, metformin used as standard drugs. The result shows that compound 7a exhibited hypoglycemic and hypolipemic activity²³.

Antituberclulosis activity :

Carsten Börger et al. (2017) synthesized a series of 49 oxygenated tricyclic carbazole derivatives. The compounds were tested for in-vitro anti-tuberculosis activity against Mycobacterium tuberculosis strain H₃₇Rv by the Micro plate Alomar Blue Assay (MABA) & Isoniazid and rifampicin (rifampin) used as standard drugs. The results shows that the compound **19a** exhibit the anti-TB activity²⁴.

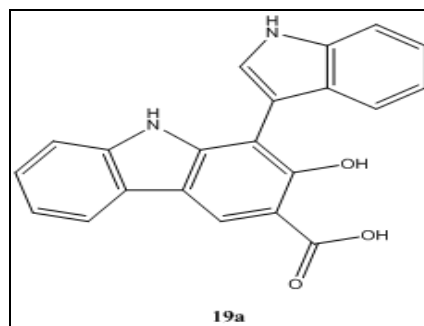


Figure: 17 Compound 19a

Antiviral activity:

Gerasimos Rassias et al. (2019) synthesized carbazole derivatives. The compounds were tested for in-vitro anti-

viral activity against ZIKV NS3pro by inhibition assay using²⁵.

Neuroprotective activity:

Roshanak Ghobadian, et. al. (2018) synthesized tetrahydrocarbazole benzyl pyridine hybrids. The compounds were tested for in-vitro neuroprotective activity

against Butyryl cholinesterase (BuChE) inhibitors by Ellman's method using Donepezil as a standard drug. The result shows that compound **20a** ($IC_{50} = 0.088 \pm 0.0009 \mu M$) exhibit the most potent BuChE inhibitor²⁶.

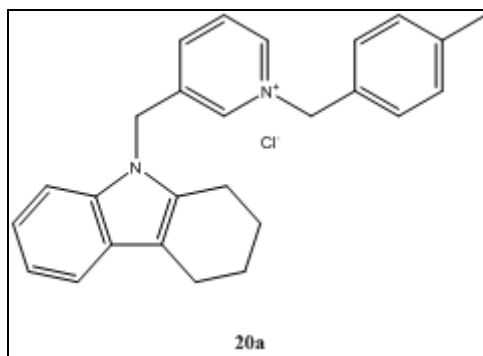


Figure: 18 Compound 20a

Antiplasmodial and antischistosomal activities:

Weisi Wang et al. (2017) synthesized carbazole amino alcohols derivatives. The compounds were tested for in-vitro anti-plasmodial and antischistosomal activity against

Plasmodium falciparum 3D7 and Dd2 strains and adult and juvenile Schistosoma japonicum by P. falciparum whole cell assay using Chloroquine and dihydroartemisinin as standard drugs. The result shows that the compound **21a** exhibit potent dual anti-parasitic activities²⁷.

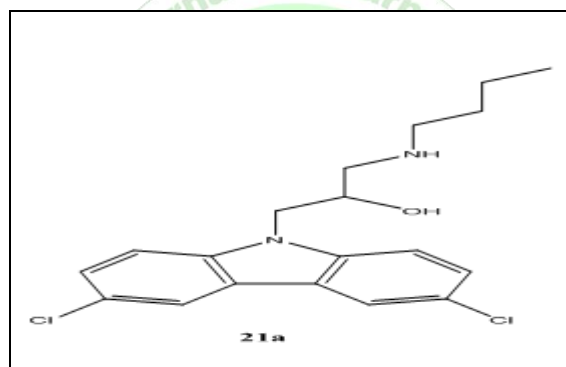


Figure: 19 Compound 21a

REFERENCE

- Achab, S. et. al. A short route of functionalized imidazo[4,5-c]carbazoles. Synthesis of the first example of the imidazo[4,5-c]β-carboline ring system. Tetrahedron Letters, 2001; 42:8825-8828.
- Asche, C. et. al. Synthesis-activity relationship of 5H-benzo[b]carbazoles. Bioorganic and Medicinal Chemistry, 2005; 13:819-837.
- Barbieri, V. et. al. Microwave-assisted one-pot synthesis of substituted tetrahydrocarbazole and 8, 9, 10, 11-tetrahydro-7H-pyrido[a]carbazoles. Tetrahedron Letters, 2006; 47:8289-8292
- Barta, T.E. et. al., Novel carbazole and acyl-indole anti-mitotics. Bioorganic and Medicinal Chemistry, 2009; 19:3078-3080.
- Baumann, S. et. al. NSAID-derived γ-secretase modulators. Part III: Membrane anchoring. Bioorganic and Medicinal Chemistry Letters, 2009; 19:6986-6990.
- Becknell, N.C. et. al. Novel C-3 N-urea, amide, and carbamatedihydroindazolo[5,4-α]pyrrolo[3,4-c]carbazoleanalogs as potent TIE-2 and VEGF-R2 dual inhibitors. Bioorganic and Medicinal Chemistry, 2006; 16:536.
- Bedford, R.B. et. al. N-H Carbazole synthesis from 2-chloroanilines via consecutive amination and C-H activation. Journal of Organic Chemistry, 2006; 71:9403-9410.
- Bedford, R.B. et. al. Intramolecular direct arylation in the synthesis of fluorinated carbazoles. Tetrahedron, 2008; 64:6038-6050.
- Bergman, J. et. al. Synthesis of carbazole alkaloids. Pure & Applied Chemistry, 1990; 62(10):1967-1976.
- Bianchi L. et. al. An original route to newly-functionalized indoles and carbazoles starting from the ring-opening of nitrothiophenes. Tetrahedron Letters, 2012; 53:752-757.
- Nadia Salih et. al. Synthesis and antimicrobial activities of 9H-carbazole derivatives, Arabian Journal of Chemistry, 2016; 9:S781-S786.
- Ahmad H. Abdullah et. al. Synthesis and antibacterial activity of N1-(carbazol-3-yl)amidrazones incorporating piperazines and related congeners, Z. Naturforsch. 2016; 71(8b):857-867
- Entesar M. Ahmed et. al. Towards breast cancer targeting: Synthesis of tetrahydroindolocarbazoles, antibreast cancer evaluation, uPA inhibition, molecular genetics and molecular modelling studies, Bioorganic Chemistry, 2019; 93:103332
- Pramod V. Chavan et. al. Click chemistry based multicomponent approach in the synthesis of spirochromenocarbazole tethered 1,2,3-triazoles as potential anticancer Agents, Bioorganic Chemistry, 2019; 85:475-486
- Peng-Hui Li et. al. Synthesis of carbazole derivatives containing chalcone analogs as non-intercalative topoisomerase II catalytic inhibitors and apoptosis Inducers, European Journal of Medicinal Chemistry, 2018; 145:498-510
- aGng Li et. al. One-step synthesis of methylene-bridged bis-carbazole and evaluation of its antitumor activity and G-quadruplex DNA binding property, Bioorganic Chemistry, 2019; 90:103074
- Karunanidhi Murali et. al. Synthesis of hetero annulated isoxazolo-, pyrido- and pyrimidocarbazoles: Screened for in vitro antitumor activity and structure activity relationships, A novel 2-amino-4-(3'-bromo- 4'-methoxyphenyl)-8-chloro-11H-pyrimido[4,5-a]carbazole

- as an antitumor, European Journal of Medicinal Chemistry, 2017; 30071(5):S0223-5234
18. KarunanidhiMurali et.al. Regioselective synthesis and stereochemical structure of anti-proliferative active dispirooxindole-pyrrolo-carbazole hybrids via 1,3-dipolar cycloaddition reactions, European Journal of Medicinal Chemistry, 2017; 30942-X:S0223-5234
 19. Takashi Nishiyama et.al. Concise synthesis of carbazole-1,4-quinones and evaluation of their antiproliferative activity against HCT-116 and HL-60 cells, European Journal of Medicinal Chemistry, 2016; 121:561-577
 20. PerumalSathiyachandranet. al. Design and synthesis of novel pyrrolo[2,3-a]carbazoles: 7-Chloro-2-oxo-3a-(2'-oxo-2',3'- dihydro-1'H-indol-3'-yl)-2,3,3a,4,5,10-hexahydro-pyrrolo[3,2-a]carbazole-1-carbonitrile as an efficient anticancer agent, , European Journal of Medicinal Chemistry, 2018; 30299-X:S0223-5234
 21. Lianqi Sun et. al. Novel CarbazoleSulfonamide Derivatives of Antitumor Agent: Synthesis, Antiproliferative Activity and Aqueous Solubility, Bioorganic & Medicinal Chemistry Letters, 2016; S0960-894X:31214-8
 22. ShaziaIqbal et.al. New carbazole linked 1,2,3-triazoles as highly potent non-sugar α -glucosidase inhibitors, Bioorganic Chemistry, 2017; 74:72-81
 23. Ji-Quan Zhang et. al. Discovery of tetrahydrocarbazoles with potent hypoglycemic and hypolipemic Activities, European Journal of Medicinal Chemistry, 2018; 30206-X:S0223-5234
 24. CarstenBörgeret. al. Anti-tuberculosis activity and structure-activity relationships of oxygenated tricyclic carbazole alkaloids and synthetic derivatives, Bioorganic & Medicinal Chemistry, 2017; 25:6167-6174
 25. GerasimosRassias et. al. Cell-active carbazole derivatives as inhibitors of the zika virus Protease, , European Journal of Medicinal Chemistry, 2019; 180:536-545
 26. RoshanakGhobadianet. al. Novel tetrahydrocarbazole benzyl pyridine hybrids as potent and selective butyryl cholinesterase inhibitors with neuroprotective and β -secretase inhibition activities, , European Journal of Medicinal Chemistry, 2018; 30444-6:S0223-5234
 27. Weisi Wang et. al. Novel carbazoleamino alcohols as inhibitors of heme formation: Anti-plasmodial and anti-schistosomal activities, International Journal for Parasitology: Drugs and Drug Resistance, 2017:191-199.

